

CT703b LANforge-Attenuator with 3 Attenuator Modules: 0.3Ghz to 6Ghz

The CT703b RF Attenuator is used to attenuate (decrease) the RF signal between wireless devices. The CT703b uses 3 of the 4205A - 95.5 modules from API Technologies. A summary of the technical specifications is below:

Max RF Power:	+23 dBm
Impedance:	50 Ω
Frequency Range:	0.3 GHz – 6.0 GHz
Attenuation Range:	0 – 95.5 dB
Attenuation Steps:	0.5 dB increments
Insertion Loss:	8 dB nominal, 10 dB max
Attenuation Accuracy:	1-15 dB: ±1dB, 16+ dB: ±1.5dB or 4%

The CT703b may be controlled by the two knobs on the faceplate and may also be controlled through software access over the USB-Serial port. The included LANforge software suite supports automated scripting as well as manual configuration of the attenuator modules.

The CT703b is a test tool and should be used in an RF enclosure to prevent un-intended RF interference with other equipment.

The CT703b has no moving parts and will fit into a small travel bag or briefcase for easy portability.

The CT703b includes 6 SMA-Male to SMA-Male semi-rigid RF cables, USB Cable, and external power supply (brick).



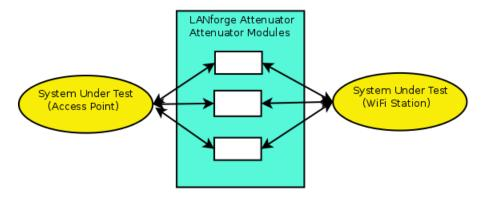
NOTE: This product may have a different hardware configuration than the system pictured above.

Refer to your official quote for details.

Candela Technologies Inc., 2417 Main Street, Suite 201, P.O. Box 3285, Ferndale, WA 98248, USA www.candelatech.com | sales@candelatech.com | +1 360 380 1618



LANforge RF Attenuator.



The LANforge attenuator sits between two RF systems, often a WiFi AP on one side and WiFi Station on the other. The attenuator and WiFi stations are connected by shielded SMA-Male cables. Adjust the attenuation as desired using either the attenuator knobs or use software to adjust the values over the USB-Serial connection.

Candela Technologies Inc., 2417 Main Street, Suite 201, P.O. Box 3285, Ferndale, WA 98248, USA www.candelatech.com | sales@candelatech.com | +1 360 380 1618

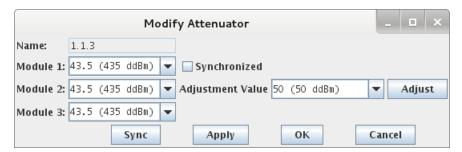
Quick Start Guide

- 1. Connect 9v 1A DC Power brick.
- 2. Optionally: Connect USB cord to Linux PC for managing through LANforge or other program.
- 3. Connect the Attenuator pairs: Top SMA connector to one system, bottom to the other.
- 4. Adjust menu with top knob to 'All' or individual modules and use bottom knob to adjust attenuation settings.

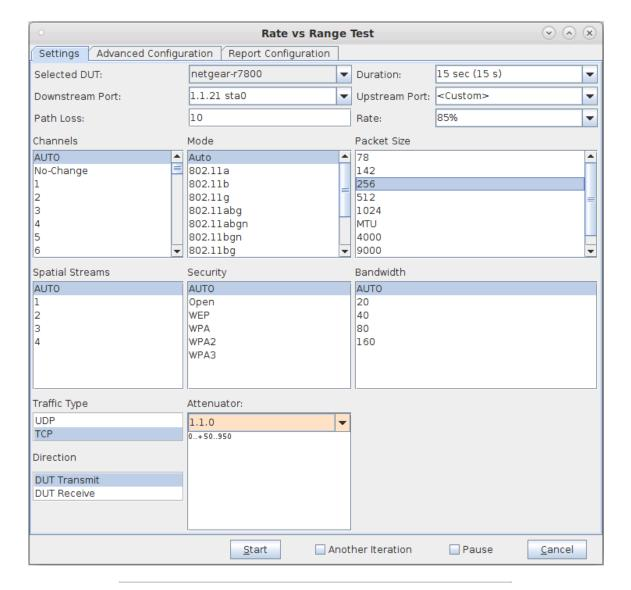
Candela Technologies Inc., 2417 Main Street, Suite 201, P.O. Box 3285, Ferndale, WA 98248, USA www.candelatech.com | sales@candelatech.com | +1 360 380 1618

LANforge-Attenuator Related Images

LANforge Attenuator Configuration Screen



LANforge Attenuator Rate vs Range Test



Candela Technologies Inc., 2417 Main Street, Suite 201, P.O. Box 3285, Ferndale, WA 98248, USA www.candelatech.com | sales@candelatech.com | +1 360 380 1618

Software Features

- 1. Using Rate vs Range, an AP can be tested how well it can transmit packets at different signal levels for transit and receive.
- 2. Emulate mesh node distance.
- 3. Test device roaming between APs.
- 4. Test how well the AP can receive packets with different MCS at different RF Signal levels.

Hardware Specification

- 1. RF Attenuator with 0.3Ghz to 6 Ghz.
- 2. Includes 3 4205A 95.5 RF Attenuation modules from API Tech.
- 3. Controlled by Arduino-Mega micro-controller and custom electronics boards.
- 4. USB-Serial console (115200 8 N 1) for scripting and automated control.
- 5. 2 rotating knobs for manual adjustment.
- 6. LCD Screen for display of current settings.
- 7. High-Quality aluminum chassis with extruded body and 2.4mm thick faceplates.

- 8. Internal RF connectors are highly shielded semi-rigid SMA cables.
- 9. +9v 1AMP external power supply (brick). May also be powered from 500ma USB port.
- 10. Weight: 3 lbs or 1.4 kg.
- 11. Dimensions: 9 x 9.5 x 3 inches Metric: 240 x 230 x 80 mm.
- 12. Operating Temperature: 0 ~ 40°C.
- 13. Operating Humidity: 10 ~ 90%.
- 14. Certification: RoHS.

4205A - 95.5 module specifications:

Max RF Power:	+23 dBm
Impedance:	50 Ω
Frequency Range:	0.3 GHz – 6.0 GHz
Attenuation Range:	0 – 95.5 dB
Attenuation Steps:	0.5 dB increments
Insertion Loss:	8 dB nominal, 10 dB max
Attenuation Accuracy:	1-15 dB: ±1dB, 16+ dB: ±1.5dB or 4%

List Price: \$5,495 List Price with 1 Year support (17%): \$6,429

Additional Products

For a more complete WiFi testing setup, you may wish to consider the CT711 RF Noise generator, CT712 RADAR Simulator, CT523 and CT525 series WiFi traffic generators.

Candela Technologies Inc., 2417 Main Street, Suite 201, P.O. Box 3285, Ferndale, WA 98248, USA www.candelatech.com | sales@candelatech.com | +1 360 380 1618

Last modified: Mon Feb 3 05:56:21 PM PST 2025